


# Switching Fleet Management Software Provider

## What You Need to Know

Moving to a new fleet management system is a big decision. In this guide you will find out what features your company should look out for, what questions to ask prospective partners, as well as what you should expect during the onboarding process.

### When is the time to switch?

So when is it time to switch? Switching to a different partner is a big change and the importance and complexity of this decision only deepens the longer the partnership has been around. Technical limitations and a lack of product support can cause companies to look for other partners, but there are a wide range factors to consider. So what should you be looking at when evaluating your fleet management software?





66

Software is continually evolving and by using the latest tools you can stay ahead of your competition. When we speak with businesses looking to switch, it is important to us that they have evaluated the reasons for changing and have a clear understanding of their objectives. This enables us to create solutions that help them get to where they want to be".

Mayank Sharma

Head of Product & UX, Teletrac Navman

# POINT 1. Limitations Measuring Fleet & Driver Performance

Measuring performance is a crucial feature of any fleet management system. If you are unable to answer questions about the efficiency, safety or productivity of your fleet, it may be time to look for a different partner who provides more in-depth data about your fleet. Here are some specific performance metrics to look for to increase the visibility of your entire operation.



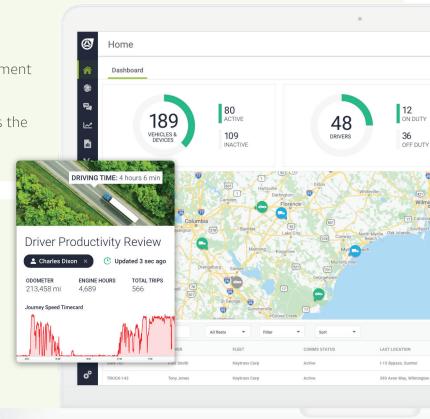
### **Driver Safety Metrics**

This can be the speed a vehicle is moving at, its acceleration, harsh braking, and other potentially dangerous behaviors. Additionally, the fleet management system can monitor distracted driving through a combination of cameras and intelligent software integrations. Distracted driving is anything that takes the driver's eyes off the road such as eating or texting.



### **Productivity Metrics**

This can be data about how long each job should take, how fast teams arrive at job sites, and how long the driver is waiting on site. These metrics help define where productivity is lost. For example, one driver being delayed by 20 minutes at a delivery location once a week is manageable, but if you have 50 drivers you are losing nearly 17 hours of time. Understanding if this is happening, and where can help you remove significant amounts of downtime.





### **Environmental Metrics**

Environmental metrics provide fleet managers with the data needed to optimize their routes and driver behavior to reduce environmental impact. The metrics include information like how long vehicles are idling, whether vehicles are taking the shortest routes, monitoring each vehicle's CO2 emissions, and even tracking aggressive driving behaviors which increase fuel burn.



### **Maintenance Metrics**

Regular fleet maintenance is key to retaining a long-lasting fleet, enabling companies to maximize vehicle uptime and minimize unscheduled downtime. This data can track which vehicles should go in for maintenance based on odometer readings, create maintenance schedules, and track maintenance costs. Remember, there is a big difference in anticipating a cost versus receiving an unexpected one.



### **Compliance Metrics**

All companies should aim to have zero HOS (Hours of Service) violations. HOS tools provide the drivers with clear instructions about when they need to take a break, and operators with information to plan work schedules without putting drivers at risk of a violation. Other areas of compliance that your business might need include Driver Vehicle Inspection Reports (DVIR) and IFTA reporting.

# POINT 2.

### **Technical Capabilities**

Another issue companies run into is technical limitations. Technical limitations may indicate it's time to switch providers. These features can include real-time fleet visibility, maintenance monitoring, driver safety, compliance modules, and workflow tools. These essential features are important in keeping your fleet agile, efficient, and cost-effective. Having a tool with a robust feature set and capabilities reduces the need to rely on third party integrations between multiple software providers. To better understand these features, we've created a list below:





## Real-time Fleet Visibility

Real-time location monitoring for equipment and vehicle tracking can help improve the performance of compliance and dispatching managers by automating part of their workflow, resulting in a more agile fleet.



# 4 Safety Features

Fleet management software can record dangerous driving events and provide tools to reduce risk. Tools such as driver safety scorecards that take a range of safety data points to calculate driver scores, enabling managers to train and incentivize drivers.



## Maintenance Monitoring

Monitor vehicles that are due for maintenance to prevent surprise repair costs and protect against costly unplanned vehicle downtime and delays to projects. Incorporating digital pre-trip inspections also streamlines fault detection.



# 5. Integrated Cameras

Fully integrated 360-degree cameras are highly valuable safety tools, when powered by AI they can identify positive driving actions to create reward programs, while enable managers to detect distracted or fatigued driving and tailgating.



# Driver Compliance and Safety Applications

These in vehicle applications provide insight that will help drivers stay compliant with government regulations, reduce potential accidents, cut insurance costs and help to prevent costly litigation.



# Workflow Tools

These are apps that connect drivers with the back office that provide streamlined processes for data capture and transfer. These apps include two-way messaging, custom forms, job dispatch with proof of delivery, live routing and document management.



# 7. Compliance Features

Implementing digital processes to manage compliance saves your company time and money by streamlining the administrative processes for local, state, and federal laws and regulations. There are multiple areas where fleet management software can improve compliance, such as ELD, DVIR, and IFTA.

#### **ELD**



ELD solutions enable businesses to meet the rules set out in the ELD mandate, improve visibility into driver hours availability and reduce the risk of HOS violations.

#### **DVIR**



DVIR tools allow drivers to complete and submit daily pre-trip and post-trip inspections directly via their mobile device and ensure that vehicle faults are recorded and resolved quickly.

### **IFTA**



IFTA features simplify the process of filing IFTA fuel tax reports by automating the capture of miles traveled and gallons of fuel used in participating regions.

# **POINT 3.** Software Scalability

Admittedly, outgrowing your current solution is a good problem for your company to have. It means that your business has grown so much that your existing fleet management software solution no longer works for you. If businesses outgrow the capabilities of their existing provider, they need to seek a partnership with a new provider as soon as possible. Finding a partner that can meet the current challenges a company is facing and offer a wide range of solutions that can meet future requirements is just as important. An example of this would be a software provider that provides a broad range of workflow tools. Your organization may not require a function today, but it might find the capability valuable as it expands. Having a broad range of workflow tools allows your company to grow its software into new areas as needed.



# **POINT 4.** Product Support

The amount of product support a fleet management software company gives its partners is another common reason why companies look to transition to different providers. Smaller businesses offering fleet management solutions may struggle to provide adequate training and supporting materials. Fleet management systems offer many services beyond location tracking. They provide compliance tools, safety features and business workflow applications. Your team will require training on all aspects of the application and on-demand support when problems arise. When looking at alternative providers it is important that they can offer the support needed to help you fully utilize your solution.

# SWITCHING IN NUMBERS

Knowing when to change software providers is a complex process and one that is different for every business. The perceived complexity and cost of switching is often a barrier and research from Info-Tech Research Group\* indicates that 92% of large enterprises are planning to renew with existing suppliers, despite 80% of organizations being more satisfied with software after changing vendor.



80%

Of organizations are more satisfied after changing vendor 92%

Of large enterprises plan to renew with existing vendor

25%

Of large enterprises are not satisfied with software due to underutilization

# How to Find the Right Fleet Management Solution?

Before you start searching for a new software provider, it's important to understand what you are looking for in your new solution. When talking to potential fleet management software partners, you'll want to ask them a series of questions to determine if they are the best fit for your organization. These should be based around your requirements but we've compiled a list of questions to get you started.

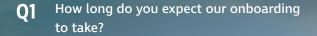


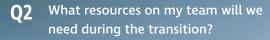
### Questions to ask Fleet Management Software Providers:

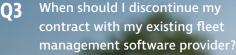
- ✓ How does your solution help maintain compliance for ELD/DVIR/IFTA?
- ☑ How does your system show driver / vehicle performance data?
- ☑ What data does your system gather to improve driver safety?
- ☑ What mobile applications are available on your platform?
- ☑ Can your solution integrate with a dashboard camera?
- ☑ How can your solution help me improve productivity?
- $\overline{\mathcal{U}}$  Does your software solution have the ability to track assets and on road vehicles?
- ☑ What integrations does your software offer, and is there an open API?
- ☑ What is the fee structure for your service?
- ☑ Do you have onboarding support staff? What about ongoing support? How long is support provided? Can you provide us with on-demand training?

# Making the Switch to a New Fleet Management Software Provider

After researching and choosing a partner that offers you the best solution for your needs, it's time to start the transition. During the transition to a new software platform, the software provider should work with you to set clear expectations around timelines, and be able to provide advice on how to successfully deploy the technology. A transition to a new fleet management system involves many variables and needs to be handled carefully. With that in mind, to best prepare for your transition to a new system, ask your provider these questions.







Q4 When should we notify partners that we want to integrate with the new platform?



### **Decision Time**

When considering if you want to switch partners, it is important to make a decision based on whether the value of the change will outweigh the cost of switching. Once you have made the decision that a change is needed it is key to choose a provider that will work with you to create and deploy a solution that will meet your objectives. A prolonged or troubled transition can cost your company time and money, and limit the success of the new technology being deployed. That is why here at Teletrac Navman, we have a listen-first approach, so we can create a fleet management software solution that can help you achieve your goals. We also provide on-boarding support, access to live and on-demand training and 24/7 technical support. Please contact us at 1-(888)-799-4925 if you're interested in finding out more about Teletrac Navman and to discuss your solution.



\*https://www.infotech.com/research/ss/switching-software-vendors-overwhelmingly-drives-increased-satisfaction

